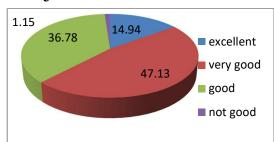
### **BAJKUL MILANI MAHAVIDYALAYA**

### Guardian Feedback form (2023-24)

#### **Total Number of Respondents: 87**

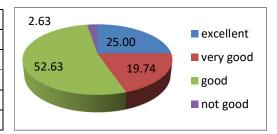
#### 1. Approachability of college authority

class of responses	no.of respondents	% of respondents
excellent	13	14.94
very good	41	47.13
good	32	36.78
not good	1	1.15
	87	100.00



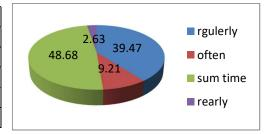
## 2. Circulation of all the important notice related to admission and examination

class of responses	no.of respondents	% of respondents
excellent	19	25.00
very good	15	19.74
good	40	52.63
not good	2	2.63
	76	100.00



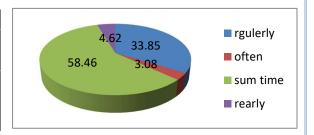
### 3. Teacher and Guardian meeting organize

class of responses	no.of respondents	% of respondents
rgulerly	30	39.47
often	7	9.21
sum time	37	48.68
rearly	2	2.63
	76	100.00



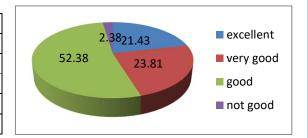
## 4. Guardians academic proposals and feedback are collected

class of responses	no.of respondents	% of respondents
rgulerly	22	33.85
often	2	3.08
sum time	38	58.46
rearly	3	4.62
	65	100.00



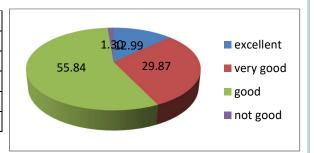
# 5. Communication with Institutional Head and teachers where ever approached

class of responses	no.of respondents	% of respondents
class of responses	no.or respondents	76 of respondents
excellent	18	21.43
very good	20	23.81
good	44	52.38
not good	2	2.38
	84	100.00



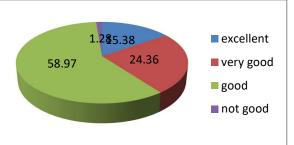
### 6. Student's guidance and counseling in the institution

class of responses	no.of respondents	% of respondents
excellent	10	12.99
very good	23	29.87
good	43	55.84
not good	1	1.30
	77	100.00



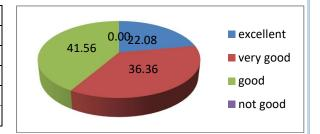
7. Extracurricular activities of the institution in developing health and ethics \_\_\_\_\_

class of responses	no.of respondents	% of respondents
excellent	12	15.38
very good	19	24.36
good	46	58.97
not good	1	1.28
	78	100.00



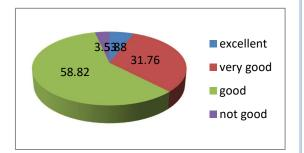
# 8. Office staffs are polite, helpful and efficient in its functioning

class of responses	no.of respondents	% of respondents
excellent	17	22.08
very good	28	36.36
good	32	41.56
not good	0	0.00
	77	100.00



### 9. Physical ambience and safety inside the institution

class of responses	no.of respondents	% of respondents
excellent	5	5.88
very good	27	31.76
good	50	58.82
not good	3	3.53
	85	100.00



### 10. Overall satisfaction regarding academic performance

class of responses	no.of respondents	% of respondents
excellent	20	23.81
very good	18	21.43
good	46	54.76
not good	0	0.00
	84	100.00

